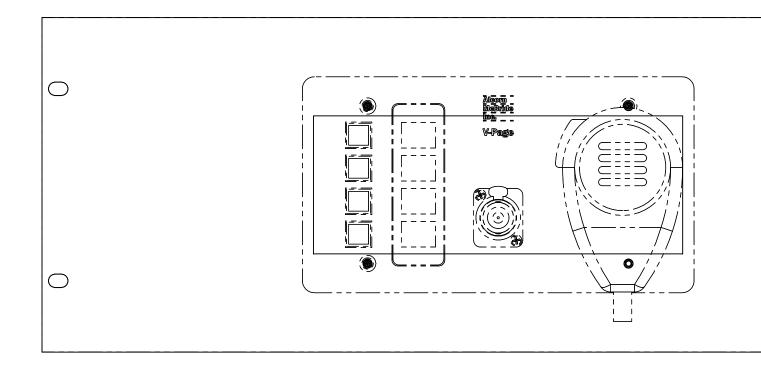


5



5

6

6

Ε

D


C

В

Α

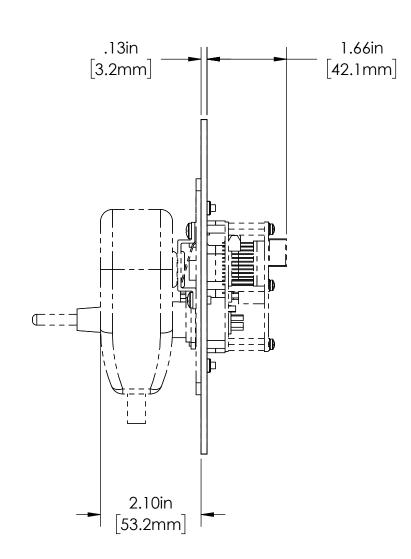
V

4



							S	CALE	NONE	S⊦ SI	
		0	CONCENTRICITY	UNLESS	.XX	.XXX	A	NGLES	DRAWN BY	1	
		=	SYMMETRY	OTHERWISE SPECIFIED	±.01	±.00!	5 :	±1°	CHECKED BY APPROVED		
			FLATNESS	REMOVE BUR	RS AND BREA	K SHARP I	EDGES				
NEXT ASSY.	NEXT ASSY. FINAL ASSY.			MACHINED FILLET RADII .015030 ALL DIMENSIONS ARE IN INCHES					APPROVED		
APPLICATION MATERIAL			PARALLELISM					APPROVED			
			INISH					Alcorr party acce	lata in this docume n McBride Inc 64 epting this docume plicated in whole o written co	188 E ent d or in	

3





3





Е

D

C

DWG NOVP4X 4U RACK MOUNT REV.

	SHEET SIZE	D	DATE	PROJECT	ALCOF	RN McB	RIDE 1	Inc.				
ŝ	MAZ		11/14/2023		M-VP4 I	Dimensional			DWG. NO. VP4X 4U RACK MOUNT			
64 n	188 Binloo ent does so	rate p Drive Din co		2835 agrees that it					SHEET	1 OF 1	REV.	_
	or in part,r onsent of s			ers,without the					1			